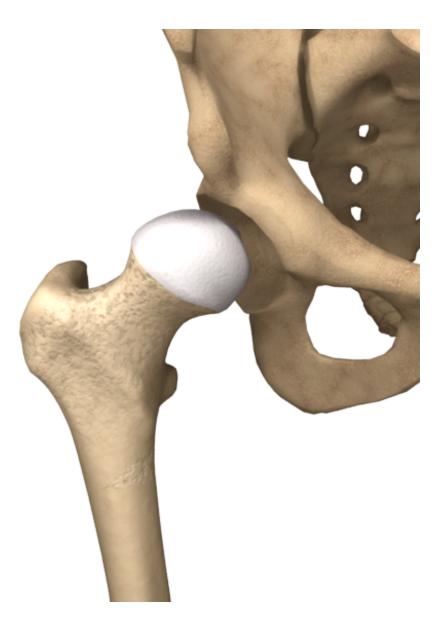




Partial Hip Replacement

Partial Hip Replacement is a surgical procedure used to replace half of the hip joint. The operation involves replacing the ball of the femur that has worn from arthritis, degeneration, or a serious fracture involving the ball of the hip joint.

Normal motion becomes restricted and painful with advanced wear of the hip joint.



This content is for informational purposes only. It is not intended to represent actual surgical technique or results. The information is not intended to be a substitute for professional medical advice, diagnosis, treatment or care. Always seek the advice of a medical professional when you have a medical condition. Do not disregard professional medical advice or delay in seeking advice if you have read something in this printout. Copyright © 2013, Understand.com, LLC, All Rights Reserved.

Asheville Orthopaedic Associates • (828) 252-7331

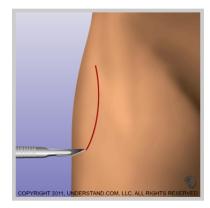






Partial Hip Replacement Introduction

Partial Hip Replacement is a surgical procedure used to replace half of the hip joint. The operation involves replacing the ball of the femur that has worn from arthritis, degeneration, or a serious fracture involving the ball of the hip joint. Normal motion becomes restricted and painful with advanced wear of the hip joint.



Incision

An incision is made around the hip joint and commonly made along the side or in front of the hip. The muscles, tendons, and joint capsule are moved away from the joint to expose the femoral head and acetabulum (hip socket).



Femoral Head Removal

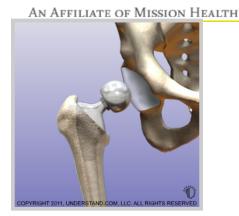
The hip is positioned to expose the bone and soft tissue. Next, the head and neck of the femur are removed using special instruments.

This content is for informational purposes only. It is not intended to represent actual surgical technique or results. The information is not intended to be a substitute for professional medical advice, diagnosis, treatment or care. Always seek the advice of a medical professional when you have a medical condition. Do not disregard professional medical advice or delay in seeking advice if you have read something in this printout. Copyright © 2013, Understand.com, LLC, All Rights Reserved.

Asheville Orthopaedic Associates • (828) 252-7331







Stem and Ball Fitting

The hollow channel inside the femur is prepared so the femoral stem can be fit into position. Your surgeon may or may not use cement to secure the stem. A carefully fitted "ball" is secured to end of the femoral stem.



Rejoining the Hip Joint

The hip joint is then rejoined and all surrounding tissues are repaired back to the normal position.



End of Procedure

A partial hip replacement will provide complete or nearly complete pain relief in most patients and will allow them to carry out many normal activities of daily living.

This content is for informational purposes only. It is not intended to represent actual surgical technique or results. The information is not intended to be a substitute for professional medical advice, diagnosis, treatment or care. Always seek the advice of a medical professional when you have a medical condition. Do not disregard professional medical advice or delay in seeking advice if you have read something in this printout. Copyright © 2013, Understand.com, LLC, All Rights Reserved.

Asheville Orthopaedic Associates • (828) 252-7331